

Login to Compass guide

Mobile devices and desktop computer

Search and find the Compass portal for your child's school and login using the username and password sent to you by the school, or a One-time Code (OTC).

Note: If you don't have a Compass login username and password, contact your school.

Download the Compass app for your mobile device

Compass school manager Q ↓

Compass School
Manager
Compass Mobile Team

2.0 ★
3K reviews ○ Sook +
3Rated for 3 + ○

Install

About this app

Compass School Manager is the companion application to the Compass web platform.

Education

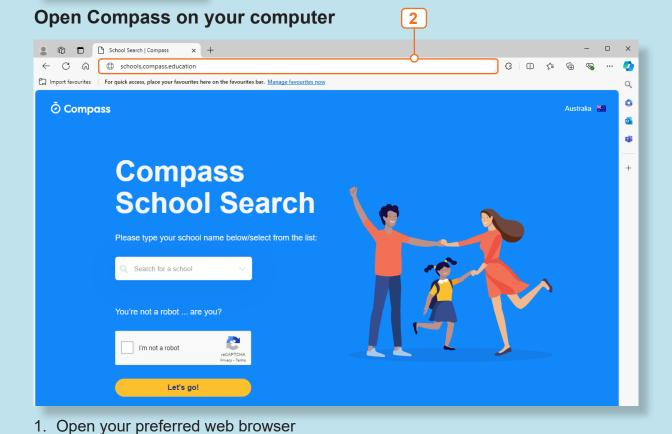
Data safety

Safety stats with understanding how developers collect and chare your data. Data privace and serve years and years a

Search page.

The Compass app is available for iOS and Android devices.

- 1. Search for Compass School Manager in the store
- 2. Download the app to your device.

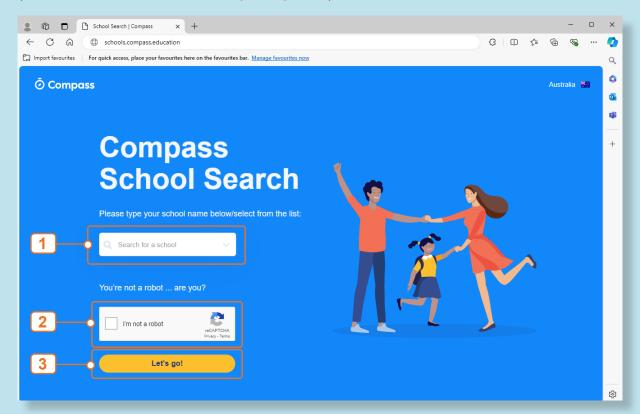


KTSS-66

2. Type in and search schools.compass.education to open the Compass School

Search and find your child's school

(For mobile devices and desktop computers)



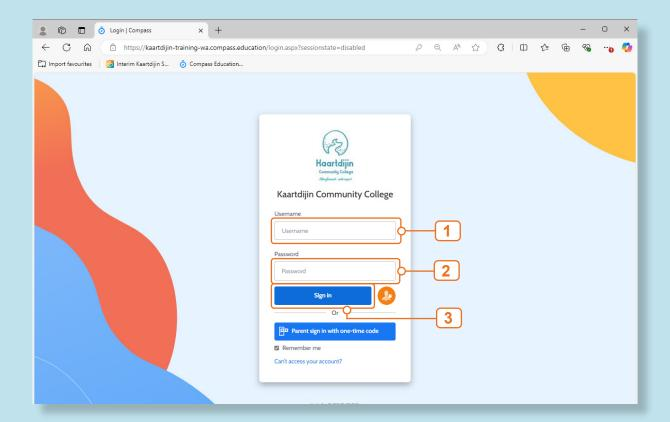
From the Compass School Search (above) find your child's school:

1. Enter the name of the school in the Search bar

Note: In case another school with the same name appears in the search results, ensure either the state or postcode is Western Australian.

- 2. Select the I'm not a robot checkbox and solve the relevant Captcha
- 3. Select Let's go! to open your school's Compass login page.

Login to your Compass portal for the first time

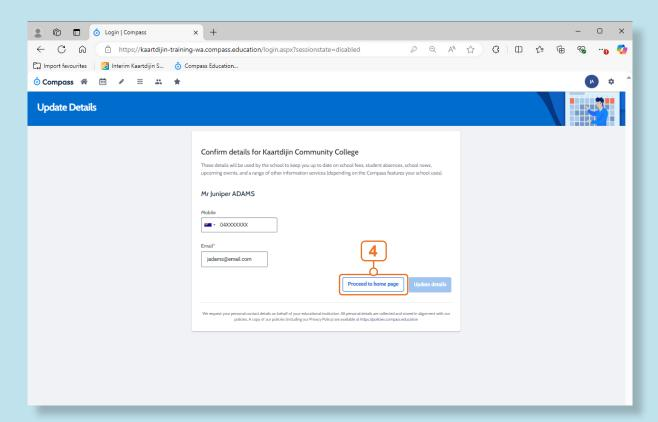


From your child's **school's Compass login page** use the login details sent to you by the school:

- 1. Enter your username
- 2. Enter the temporary password
- 3. Select Sign in.

Note: Compass will send an authentication code to your mobile or email (ensure you have registered your preference with the school).

Confirm contact details

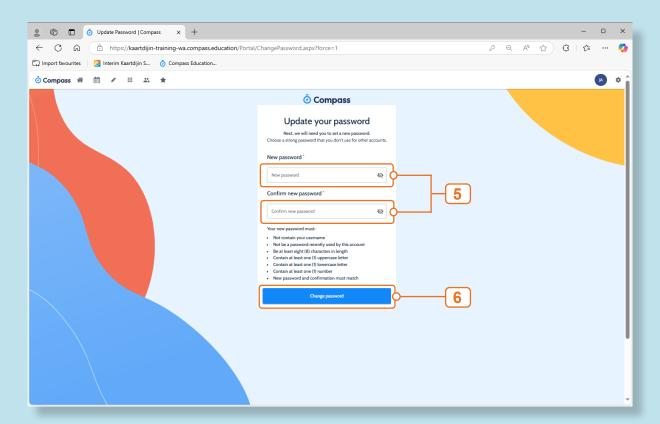


The first time you login to your Compass Parent portal, you will be asked to update your contact details (mobile phone or email). If these are up-to-date:

4. Select These details are correct - Proceed to Parent Portal.

Note: Contact your school if your details need updating.

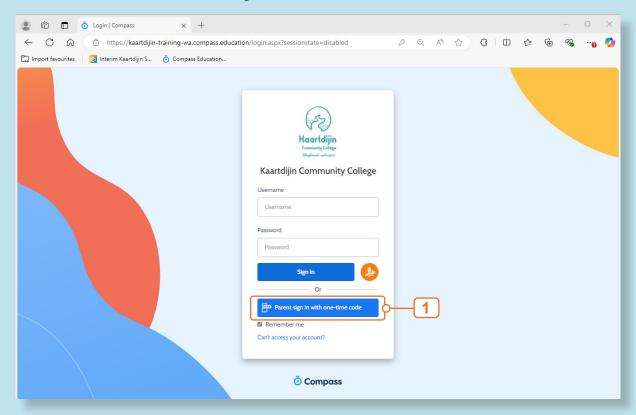
Update your password



- 5. Enter a secure password using the password criteria into the **New Password** box and **Confirm new password** in the box below
- 6. Select Change Password to confirm your new password
- 7. Select **Continue** to open your **Compass** portal.

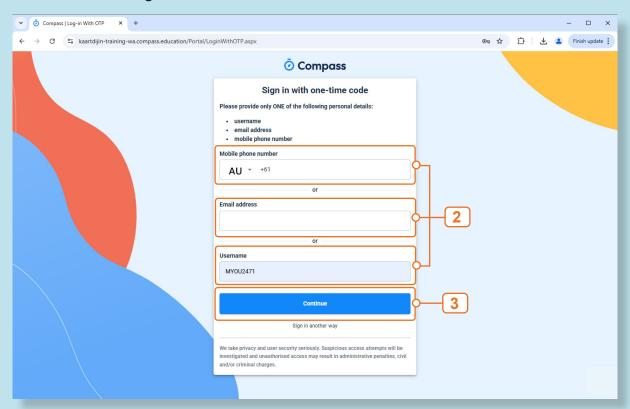
Optional: Use a One-Time Code (OTC) for future logins

Once you have logged in for the first time and confirmed your contact details, you can choose to use an OTC for future logins.



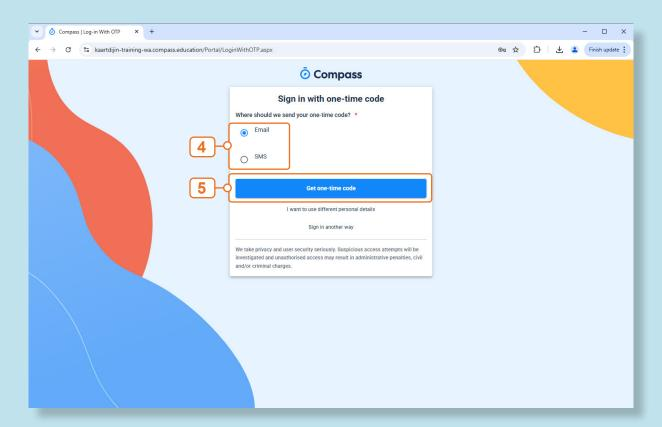
From your school portal login page:

1. Select Parent sign in with one-time code



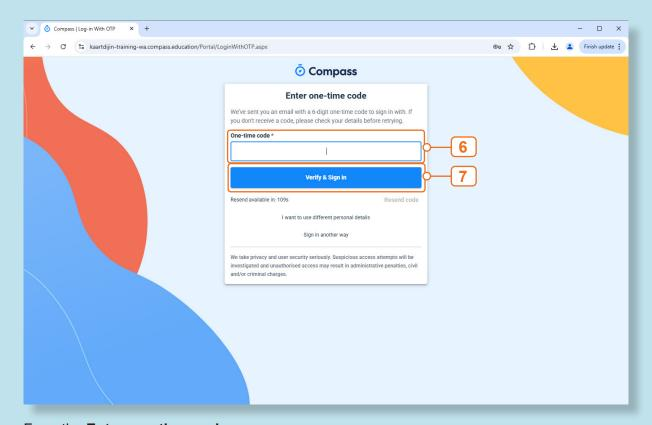
2. From the **Sign in with one-time code** page, you will enter **either**: your mobile phone number, your email address or your **Compass** username

3. Select Continue



From the **Sign in with one-time code** page:

- 4. Choose if you want to receive your OTC by email or SMS
- 5. Select Get one-time code



From the **Enter one-time code** page:

- 6. Enter the OTC sent to you
- 7. Select Verify & Sign In.

KTSS-66